What is **RESPONSIBILITY?**

- 1 Accepting your obligations.
- Doing the right thing as the situation calls for it.
- 3 Accepting accountability for your actions.



RESPONSIBILITY = CHOICES + CONSEQUENCES



Freedom & Responsibility

are two sides of the same coin.

Family Enrichment Activity: **Positive "I" Messages**

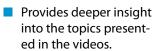
An "I" message is not only a great tool for confronting people about repeated problems; it's also a good way to give someone a message of appreciation. Use the four-step *positive "I" message* to acknowledge when someone successfully makes a change that you requested.


- State what you appreciate.
 "I really appreciate how you've stopped putting me down."
- 2 Say how you feel.
 "I feel good around you again."
- Tell them why.
 "...because I can trust you not to hurt me."
- 4 Offer to do something for them.

 "Do you want to do something together this weekend?"

Get more hope and help for the teen years with the *Teen's Guide*.

Teens in Action: A Guide for Surviving and Thriving in the 21st Century is a unique handbook for today's teens and tweens. It's designed to help them develop the skills and character they need to succeed in life. The Teen's Guide...





- Goes beyond the videos to cover more of what teens need to know: bullying, peer pressure, online risks, talking about sexuality, and more.
- Presents 10 practical strategies teens can use to avoid high-risk behavior around drugs, sexuality, and violence.
- Teens do more than read: they stay engaged with creative exercises, thought-provoking writing prompts, and activities.
- Includes 25+ pages of comic-book style stories that use art and humor to make learning fun.

GO ONLINE FOR MORE!

TEENS AND TWEENS:

Visit www.activeparenting.com/TIA_Resources for a list of books, web sites, and other resources that can help you survive and thrive as a teen.

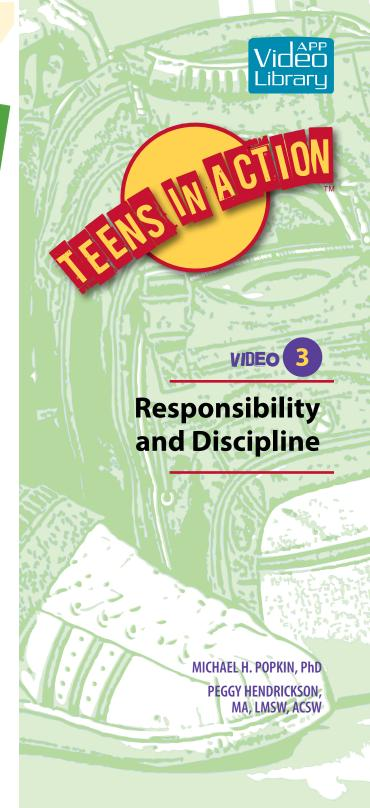
PARENTS OF TEENS AND TWEENS:

Visit www.activeparenting.com/ParentingTeens for the latest in parenting news and resources.



www.ActiveParenting.com • (800) 825-0060

© 2012 Active Parenting Publishers. Permission granted to reproduce for use only with Active Parenting of Teens program.



Discipline: Learn to Love It!

Discipline has gotten a bad rap. Most people associate it with punishment, but the word itself comes from the Latin *disciplina*, which means "teacher" or "learning."

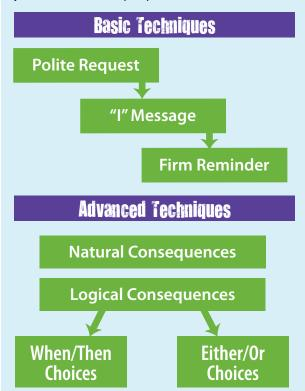
DISCIPLINE ≠ PUNISHMENT DISCIPLINE = TO LEARN

When parents use discipline this way, they *teach* their kids rather than punish them. Teens, too, can use discipline as a teaching tool for themselves or for others.

Self-discipline is when you use discipline to teach yourself.

Assertiveness is when you use discipline to teach (or influence) other people.

You can use the following methods for both yourself and other people:



Discipline Techniques

When you have a problem with someone (even with yourself!), use the three basic discipline techniques in order from least to most firm to influence the person to change his or her behavior. If the behavior continues even after you use all three basic techniques, move on to setting a logical consequence.

BASIC DISCIPLINE

POLITE REQUEST

The first step is to politely make your desire known through a request, stated politely. Often, this is all that is necessary.

"Please don't yell at me."

2. "I" MESSAGE

If the polite request doesn't work, use an "I" Message, a firm but friendly statement that shifts the emphasis from the person to how you feel about the behavior. An "I" Message has four parts:

"I have a problem with you yelling at me. I feel like you don't respect me because people don't usually yell at people they respect.

I'd like you to talk to me calmly even when you're angry."

3. FIRM REMINDER

If the person continues the misbehavior, give a short but firm reminder. The fewer words, the better.

"Don't yell."

CONSEQUENCES

LOGICAL CONSEQUENCES

Discipline that is logically connected to a misbehavior by an authority figure to influence someone to behave within the limits of a situation

There are two types of logical consequences:

When/Then Choice:

Use this to get a person to **start** doing something.

"When you start being more respectful **then** we can hang out again."

Either/Or Choice:

Use this to get a person to **stop** doing something.

"Either stop yelling at me or don't expect me to return your texts."

GUIDELINES FOR USING LOGICAL CONSEQUENCES

- 1. Work together or help decide the consequence.
- 2. Put the consequence in the form of a choice.
- 3. Make sure the consequence is logically connected to the misbehavior.
- 4. Keep your tone of voice firm and calm.
- 5. Be willing and able to enforce the consequence.

NATURAL CONSEQUENCES

The results that occur from a teen's behavior without any interference by a parent

WHEN YOU CAN'T USE NATURAL CONSEQUENCES

- 1. When the natural consequence may be dangerous
- 2. When the natural consequence is too far in the future for the teen to care about it
- 3. When the natural consequence affects someone other than the teen